


.16 H LS

## Truck-mounted concrete pump BSF 36-4.16 H

Output up to 160 m<sup>3</sup>/h Delivery pressure up to 130 bar\*



Note: Standard version. Dimensions and weights depend on truck, pump model and equipment. Dimensions in mm for MB-Actros 3243. Illustrations show special equipment.

## Technical data

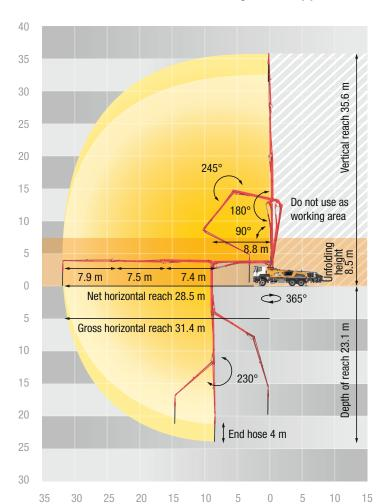
Boom M 36-	4			
Sections			4	
Reach height		m	35.6	
Horizontal reach	gross	m	31.4	
	net	m	28.5	
Reach depth	max.	m	23.1	
Unfolding he	ight	m	8.5	
End hose len	gth	m	4	
Folding syste	m		Z	
Delivery line			DN 125	

Pump		BSF	.16 H	.16H LS
Rod side	Output	m³/h	160	-
	Delivery pressure	bar	85	-
	Strokes	1/min.	31	-
Piston side	Output	m³/h	108	160
	Delivery pressure	bar	130	85
	Strokes	1/min.	21	26
	Delivery cylinder	Ø mm	230	250
	Stroke	mm	2100	2100

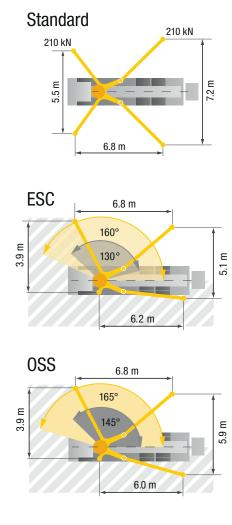
\*) Delivery line boom max. 85 bar.

All data maximum theoretical.

Putzmeister Concrete Pumps GmbH | P.O. Box 2152 | 72629 Aichtal | Tel. +98 224 286 75-8 | Fax +98 224 228 78 | +98 0912 8 584 584 kormit.abedi@yahoo.com Right to make amendments reserved | © by Putzmeister | All rights reserved | Printed in Germany | 1707 www.saghargostar-co.ir



## BSF 36-4 Reach information diagram, Support



## **Delivery scope Standard Line**

Agitator radio remote/on site controlled
Agitator safety switch off automatically, depending on pump application
Agitator safety switch off, RFID control with startup protection
Boom tray switch with alarm unit "boom not in boom cradle", RFID
Bracket for hammer and trowel
CAN-Bus system
Cardan shaft maintenance free
Central lubrication hopper, A-hinge and slew bearing
Chassis horn via remote control on hopper
Cleaning hose 10m incl. Bracket and spray nozzle
Compressed air connection rear side
Concrete hopper with agitator
Connection for filling water tank
Connections for hydraulic emergency supply (boom)
Container for sponge balls
Cooling unit integrated in support leg
deck delivery line in standard quality
Delivery cylinder chrome-plated

Delivery line (1-layer)
Delivery note box, plastics
Diagnose interface
End hose 4.0 m DN 125 5,5"
Ergonic 2.0
Ergonic Pump System (EPS) incl. Ergonic Output Control (EOC)
Ergonomic water hose reel at riser pipe
Flushing water pump 160 l/min 25 bar
Fully extended support
Hand rail left and guardrail right
Hinged elbow with cleaning port
Hydraulic hose for replacement in hose pack
LED lighting hopper
LED lighting modul control box, left and right side
LED lighting of control points
LED lighting pump/water tank
Operating manual certified (1x paper, 1x CD-ROM), spare part list
Operation point at hopper for draining water pipe
Painting: 3-colored Putzmeister standard

Platform non-skid	
Radio remote control with Ergonic Graphic Dis (EGD-RC)	play
Rubber collar on concrete hopper	
Safety eyebolt for maintenance at rotary head	
Setup frame screwed	
Soiling indicator hydraulic oil filter on RGD-RC (display radio remote control)	
Spectacle wear plate DURO 22	
Splash guard, fixed	
Stainless step to platform right hand side	
S-transfer tube switchover fast/slow	
Support plates (4x)	
Swivel support plates	
tool set incl. standard equipment	
Towing eye	
Wash-out port lid with slide pin	
Water supply at hopper	
Water tank 700 I with level indication	
Wear resistant delivery line elbow with extensi both sides	ion or

Putzmeister Concrete Pumps GmbH | P.O. Box 2152 | 72629 Aichtal | Tel. +49 7127 599-0 | Fax +49 7127 599-520 | pmw@pmw.de Right to make amendments reserved | © by Putzmeister | All rights reserved | Printed in Germany | 1710

See quotation for exact serial delivery scope. Comprehensive range of options available on request

Putzmeister Concrete Pumps GmbH | P.O. Box 2152 | 72629 Aichtal | Tel. +98 224 286 75-8 | Fax +98 224 228 78 | +98 0912 8 584 584 kormit.abedi@yahoo.com Right to make amendments reserved | © by CT 4741-1 EN Putzmeister | All rights reserved | Printed in Germany | 1707 www.saghargostar-co.ir